Introduction to digital images

Information Technology



M.Bujacz



Raster graphics

Pixel vs print resolution

Color resolution a.k.a color depth

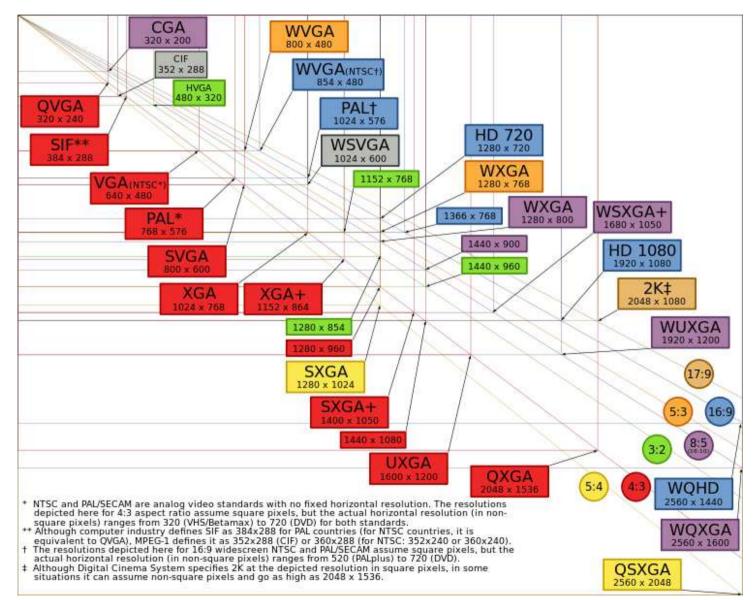
Compression standards



http://www.opticsinfobase.org/ol/abstract.cfm?uri=ol-35-16-2705

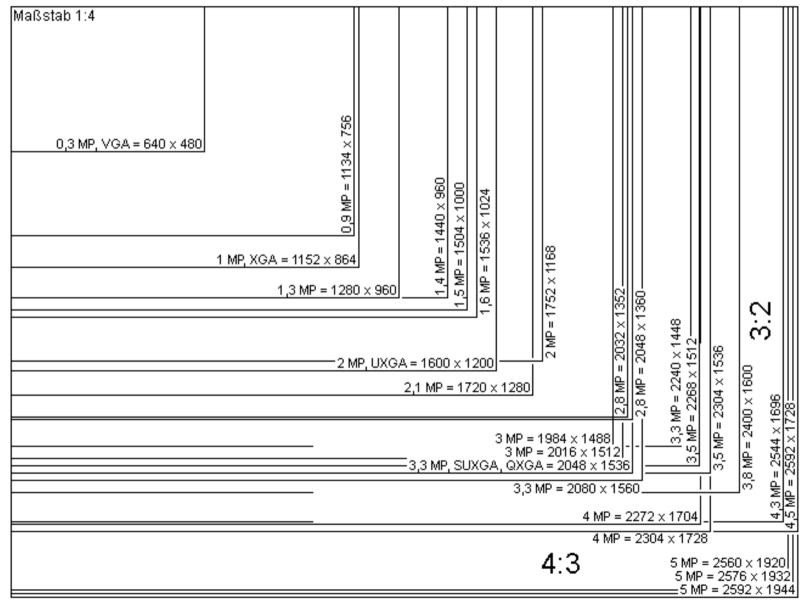


Pixel resolution (display)





Pixel resolution (camera)

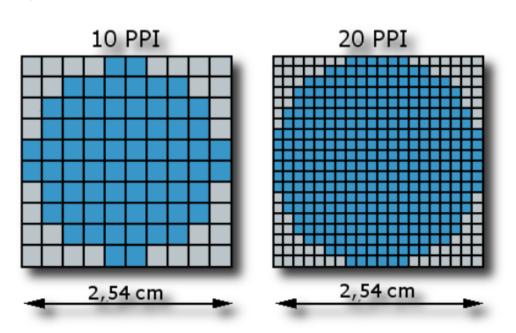




Print resolution (dpi)

Typical ~100 dpi for monitors, 300dpi for printers

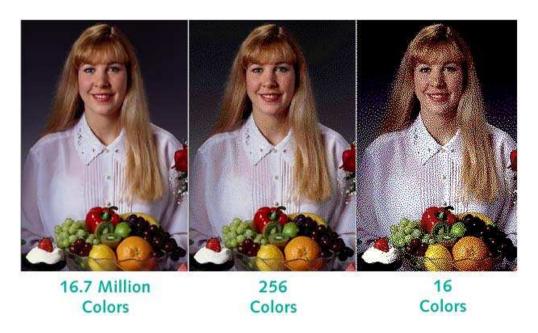
E.g.: 2016x1512 (3MP) image printed at 300dpi would be roughly 7in x 5in

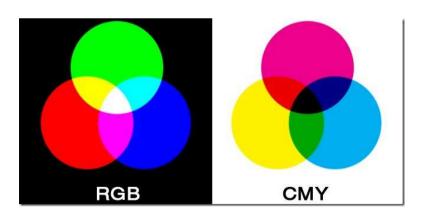




Color resolution/depth

True Color – 16 million colors (RGB 3x8=24 bits) 8bit color pallette – 256 colors







Compressed format - JPEG


Joint Picture Experts Group

Performs DCT on image and cuts off irrelevant details then performs normal lossless compression


Perfect for photos



original image



lossy JPEG format with "artifacts"



Any 8x8 pixel region can be represented as a weighted sum of these patterns



Compressed format - GIF


Graphics Interchange Format

Compresses by reducing the number of colors to 256 (8bits per pixel)

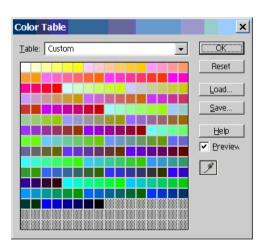
then performs normal lossless compression

Bonuses: transparency, animation

Best for drawings, web graphics



Optimized Palette



Web Safe Palette (216 colors)



Compressed format - PNG

Portable Network Graphics

Similar to GIF, but the pallete can have 8,16 or 24 bits (True Color)

Better lossless compression algorithm

Generally used as a lossless format (i.e. without reducing the color depth).



Vector graphics

Lines stored as mathematical equations ("paths") instead of pixels

Resolution independent

Best for text, logos, technical drawings






Image editing software

Raster graphics

Photoshop

GIMP

Photopaint / Paint Shop Pro







Vector graphics

Corel Draw

Inkscape



